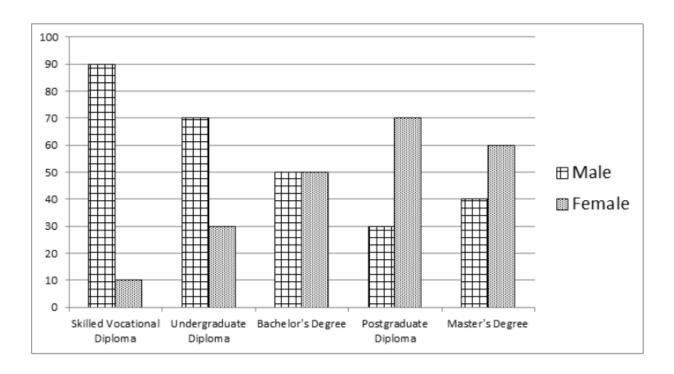
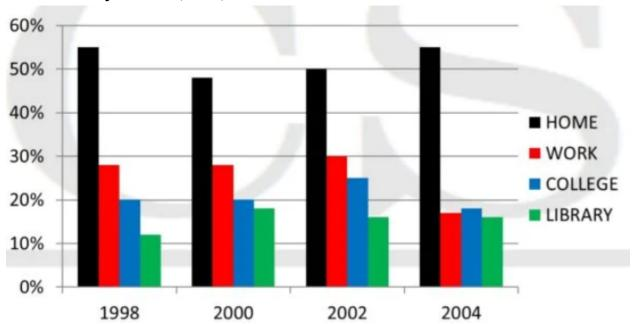
IELTS Academic Writing Task Sample Paper 29

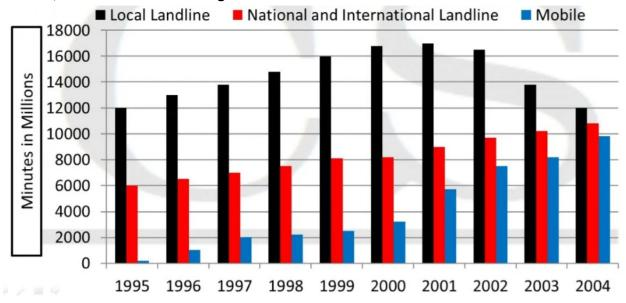
Q1. The chart below shows the different levels of post-school qualifications in Australia and the proportion of men and women who held them in 1999. Summarise the information by selecting and reporting the main features, and make comparisons where relevant.



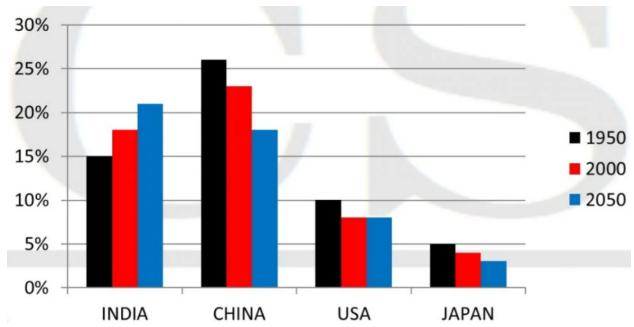
Q2. The chart below shows the changes in the places where people used to surf the internet in the years 1998, 2000, 2002 and 2004.



Q3. The chart below shows the total number of minutes (in millions) of telephone calls in Finland, divided into three categories from 1995 to 2004.



Q4. The chart below shows the percentage of the whole world population in 4 countries from 1950 to 2050.



Writing Task 2

Q5. Some people believe that unpaid community service should be a compulsory part of high school programs. (for example, working for a charity, improving the neighborhood or teaching sports to younger children). To what extent do you agree or disagree?

Q6. Some people say that Ebooks and modern technology will totally replace traditional newspaper and magazines to what extent do you agree or disagree.

Q7. Do children behave better when they are physically punished or rew
--

Q8. Some people say that feeling of competition should be encouraged in children others say they should be taught to become cooperative. What is your opinion?